

March 2019 Paul Freid & Greg Gilman

# Overview



- JMC is releasing videos for Iowa SRI and ISASP in March of 2019.
- The initial versions will be specific to the 2018– 2019 school year.
- Once IDOE has specified changes for 2019-2020 (or other future years), these videos will be updated as appropriate

# Iowa SRI Start Year Miscellaneous



## Miscellaneous Items Covered in This Video

- Similar to Iowa/SRI items in the JMC Starting the School Year Checklist
  - Edit Edit School Data
  - Attendance Day Day Names
  - Attendance Calendar Term Dates
  - <u>Iowa SRI Import Enrollment History from Prior Year</u>
  - <u>Iowa Import Special Education from Prior Year</u>
  - <u>Iowa Import LIEP from Prior Year</u>
  - Schedules Course Import Course Data
  - Utilities/Buildings (handled by JMC staff)



# **Defining Day Names**

- •Best practices is to define day names for entire school year at the beginning of the school year
  - •We used to advise schools that the preferred method is to do a month or a few weeks at a time, but that can cause problems for some states.
  - •New preference for all states is to define them all up front and then use special days as needed.



#### **Defining Day Names**

- •Watch for typos, especially in the year of the date
- •Watch for unintended gaps in sequence, such as skipping a month

Day Number	Date	Day of Week
	8/15/2018	Wednesday
2	8/16/2018	Thursday
3	8/17/2018	Friday
ł	8/20/2019	Monday
5	8/21/2018	Tuesday
5	8/22/2018	Wednesday

An easy to miss typo, causes problems.



## Special Days

In the event of a snow day or other school cancellation event, make sure to designate the days as such in <a href="https://doi.org/10.1001/journal.org/">Attendance - Day - Special Days</a>.

Must be logged into a building.

Must edit the special day for each and every grade level affected.



## **Defining Day Names**

- In some years there are excessive snow days, so tweaking the calendar in late winter may be necessary
  Day Names
  - May need to insert days
    - Staff Development days that get recategorized as Student Contact Days
    - •Spring Break, Easter Break, or holidays that get taken away and recategorized as Student Contact Days
    - •MUST BE DONE SO AS NOT TO AFFECT ATTENDANCE FOR DATES THAT WILL "SLIDE"
  - May need to add days to the end of the day names

#### **Defining Day Names**



Since 198

- •If inserted or added new dates into Day Names, you should also review and possibly edit data on these pages as well
  - End of Year Day Number (Edit Edit School data)
    - •May now be pointing a day that is no longer the last school day
  - Special Days
    - •Special days you may have entered may now be associated with the wrong day, if some dates "slide" to new day number
    - •If so, may need to remove special days info from one day and put it to the date that "slid" down the page
  - Term Dates
    - •Example: school may slide end of Q3 and start/end dates for Q4.
    - •Other term dates could be affected in similar way:
      - Year End Date
      - •Sem 2 End Date
      - •Trimester 2 End Date, Trimester 3 Start/End Dates

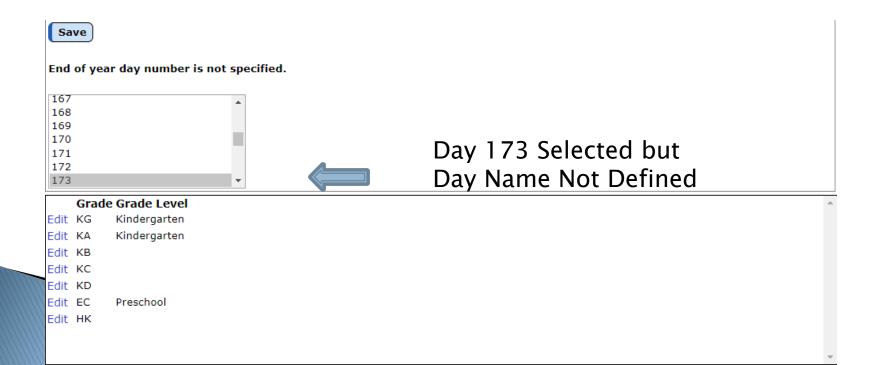
Hex...



Since 1980

Edit - Edit School Data

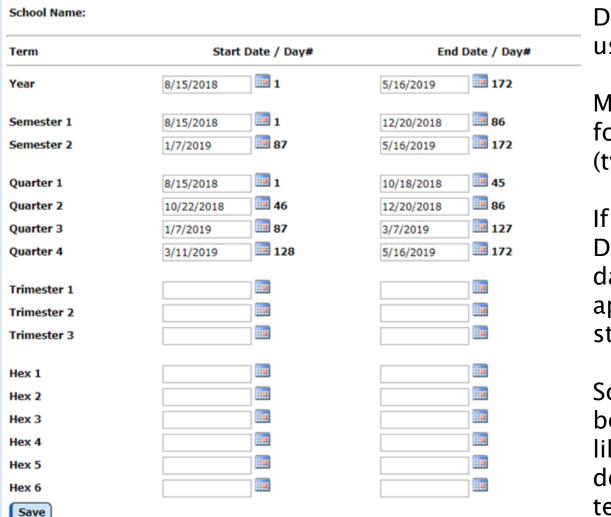
- Make sure to define end of year day number
  should be defined in day names
- •Don't just pick day 173 if it is not defined as that will error out during some submissions.





#### Attendance - Calendar - Term Dates

Since 1980



Define for terms in use in schedules.

Make sure dates are for current year (typos).

If date aligns with a Day Name definition, day number will appear next to start/end dates

Some schools will not be using some terms, like trimesters, so don't need to define term dates for these.

Import Enrollment History from Prior Year



Importing Enrollment History from the prior year is typically done after the prior school year has been completed and all enrollment history data for the prior year has been updated.

This option is typically done before making edits in the enrollment history data for the current year.

This option is not available until the JMC software is certified for SRI changes each year.

NOTE: this option will update/overwrite enrollment history data in the current year with the most recent information from the prior year.

NOTE: this is a district-wide import.



Import Enrollment History from Prior Year

Data Elements affected by this import are as specified by IDOE staff.

Each year this process is reviewed by IDOE staff to ensure the most complete, accurate, and appropriate data will be preserved from the prior year.

Note: some data elements may not import from the prior year due to IDOE specifications.



Import Special Education from Prior Year

Since 1980

Importing Special Education from the prior year is typically done after the prior school year has been completed and all special education data for the prior year has been updated.

This option is generally run once at the start of the school year.

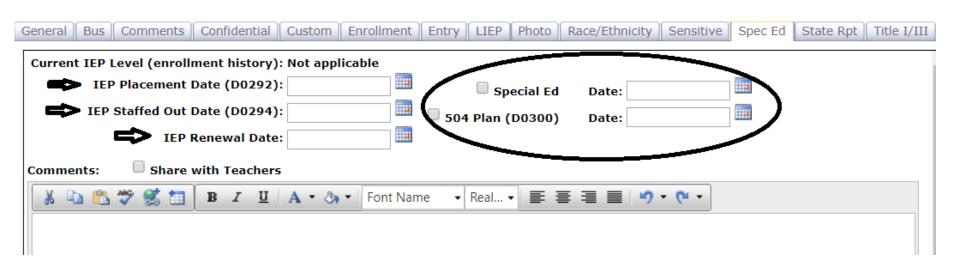
This option is not available until the JMC software is certified for SRI changes each year.

NOTE: this option will overwrite any special education data in the current year if the student has special education data in the prior year.

Note: this is a district-wide import.



# Import Special Education from Prior Year Data Elements Imported:



Note: Special Education data elements in the Enrollment History tab (IEP Level) will be imported via <u>lowa - SRI - Import Enrollment History from Prior Year</u>



Import LIEP from Prior Year

Importing LIEP from the prior year is typically done after the prior school year has been completed and all LIEP data for the prior year has been updated.

This option is generally run once at the start of the school year.

This option is not available until the JMC software is certified for SRI changes each year.

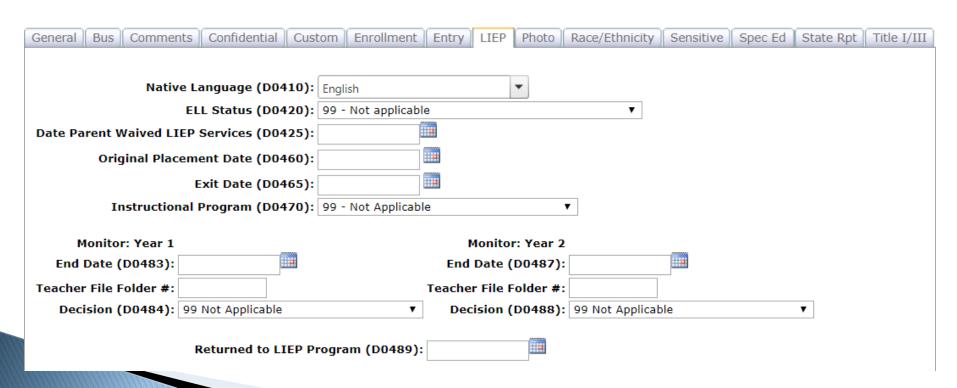
NOTE: this option will overwrite any special education data in the current year if the student has LIEP data in the prior year.

NOTE: this is a district-wide import.



#### Import LIEP from Prior Year

# All Items shown in LIEP tab of Student Data page will be imported by this process





Import Course Data from Prior Year

This option will import *course data* from the prior year if the course name and number match precisely.

This option will also import *course section data* from the prior year if the course name and number and course section ID match precisely.

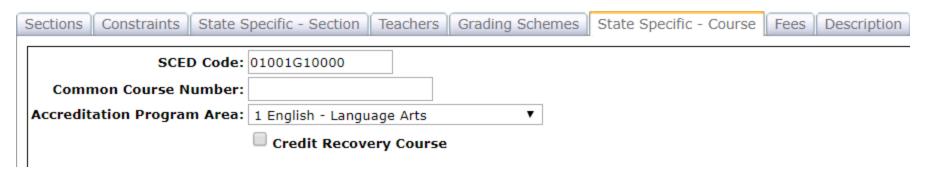
If you have already made significant changes to your course/section data for this year, then you most likely will not want to run this option as some changes may be overwritten.



Import Course Data from Prior Year

Since 1980

This process will import all items from the State Specific Course tab



This process will import the following items for all sections from the State Specific Sections tab:

- Institution Providing
- Origination
- Delivery Method
- •FTE

Section	ons	Constraints	State Spe	cific - Section	Teachers	Grading Schemes	State Speci	fic - Course	Fees	Description
	Term	Period	Section	Institution	Providing	Origination	<u> </u>	Delivery	Method	FTE
Edit	Sem1	. 2	4	59940000		1 Local Distri	ict Code	1 Face to F	Face	0.000
Edit	Sem1	. 5	7	59940000		1 Local Distri	ict Code	1 Face to F	Face	0.000
Edit	Com1	<del></del>	3	E0040000		1 Local Distri	let Code	1 Face to 1	7200	0.000



#### Utilities/Buildings

If you have had any changes in the buildings for your district or your JMC database in general, please contact JMC technical support to make sure your buildings table has been updated appropriately for you.

# **IDOE SRI Resources**

- SRI Home Page: <u>https://educateiowa.gov/data-</u> <u>reporting/student-reporting-iowa</u>
- SRI Data Dictionary 2018–2019 Complete:
   <a href="https://educateiowa.gov/documents/student-reporting-iowa/2018/09/sri-data-dictionary-2018-2019-complete">https://educateiowa.gov/documents/student-reporting-iowa/2018/09/sri-data-dictionary-2018-2019-complete</a>

# JMC Resources



- http://jmcinc.com/state\_reporting
- Documentation Updates
  - Iowa State Reporting (PDF)
  - Instructional Videos Series
  - Sign up for free web-based training
  - All will be updated on ongoing basis





Phone: 1.800.524.8182
Tech Support: support@jmcinc.com
Client FTP Login

Online
TECHNICAL SUPPORT

JMC Inc. Since 1980

#### **CURRENT BUILD DATE:**

NextGen: 1/11/19

Download / Update Software Resources

Secretary / Office Professionals

Technology Professionals

Administrators

Teachers

State Reporting

Food Service Professionals

Health Professionals

Prospective Clients

Contact Us

Office Supplies

Upcoming Events

#### News

There are a lot of changes happening with state reporting. Please refer to the appropriate tab at right for your state for information about documentation updates, deadlines, and related news.

#### Remote Technical Support



#### STATE REPORTING

All State Reporting resources are available for you on this page. Please click on the tab that contains the state reporting information you need.

Minnesota Wisconsin Nebraska Iowa Other States

JMC prides itself on keeping up-to-date on all lowa state reporting requirements. The lowa Module is re-certified each summer. Before you upload your files to the lowa Department of Education the lowa module runs an error report for you. This means you can correct nearly all issues with your data before uploading your files to IDOE.

#### **Iowa State Reporting Videos**

SRI Start Year	PDF 3/1/2019	Video 3/21/2019		
ISASP	PDF 3/1/2019	Video 3/21/2019		

#### DOCUMENTATION

Iowa State Reporting	Updated 1/24/2019
Attendance Iowa	Updated 4/26/2018

#### RECENT PRESENTATIONS

IDOE PowerPoint Slides from JMC Summer Regional Conference in Ankeny | PDF 7/30/18

#### **JMC Iowa State Reporting News**

#### JMC Regional Conference in Des Moines area on July 30, 2018

JMC held a regional conference in Ankeny on 7/30/2018. Attendees included representatives of some IDOE departments.

A PowerPoint from MDE's presentation at the conference is posted above in the RECENT PRESENTATIONS section. Another PowerPoint used in some Lunch breakout sessions is available on the JMC Food Professionals page found at this link.



# **Questions?**

- Feel free to contact us:
- JMC Technical Support
  - ▶ Talk with Us: 800–524–8182
  - Website: http://www.jmcinc.com
  - Support Tickets: http://tickets.jmcinc.com/
  - Email: Support@jmcinc.com